Enforcement Statistics Fiscal Year 2022-2023 Q4

Patrick Lutfi Enforcement Operations Branch July 20, 2023



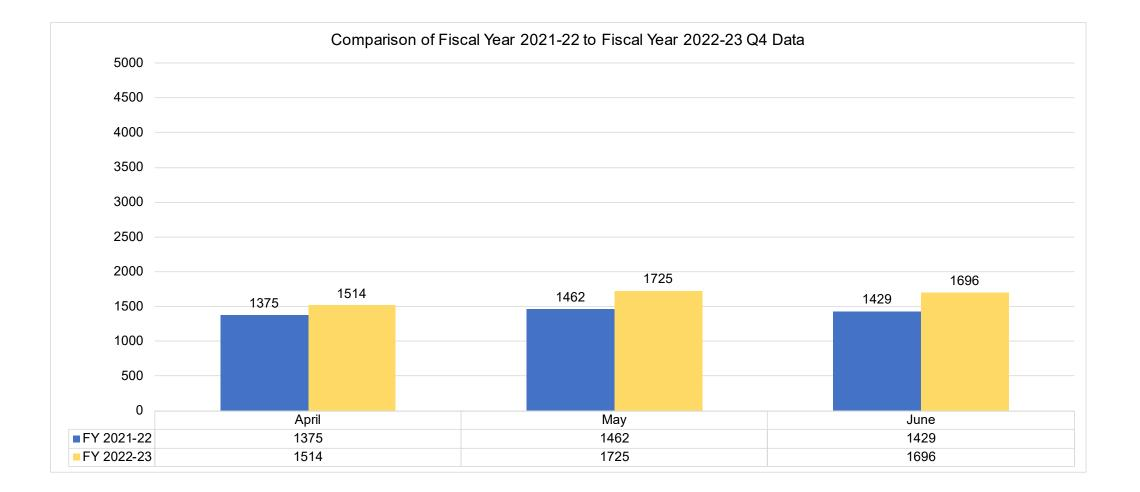
Enforcement Performance Measures

The California Department of Consumer Affairs (DCA) collects, analyzes, and reports various types of enforcement statistics to track the department's efficacy at managing the consumer complaint process. The <u>Enforcement Performance Measures</u> categories are:

- PM1 Total number of complaints received during the reporting period including BAR investigations
- PM2 Average number of days from receipt of a complaint to assignment to an investigator (BAR goal is 10 days)
- PM3 Average number of days to investigate and close a case not resulting in formal discipline (goal is 60 days)
- PM4 Average number of days from the opening of a formal investigation to the decision effective date (goal is 540 days)
- PM7 Average number of days from probation monitor assignment to first contact with probationer (goal is 10 days)
- PM8 Average number of days from a confirmed probation violation to taking the appropriate action (goal is 10 days)

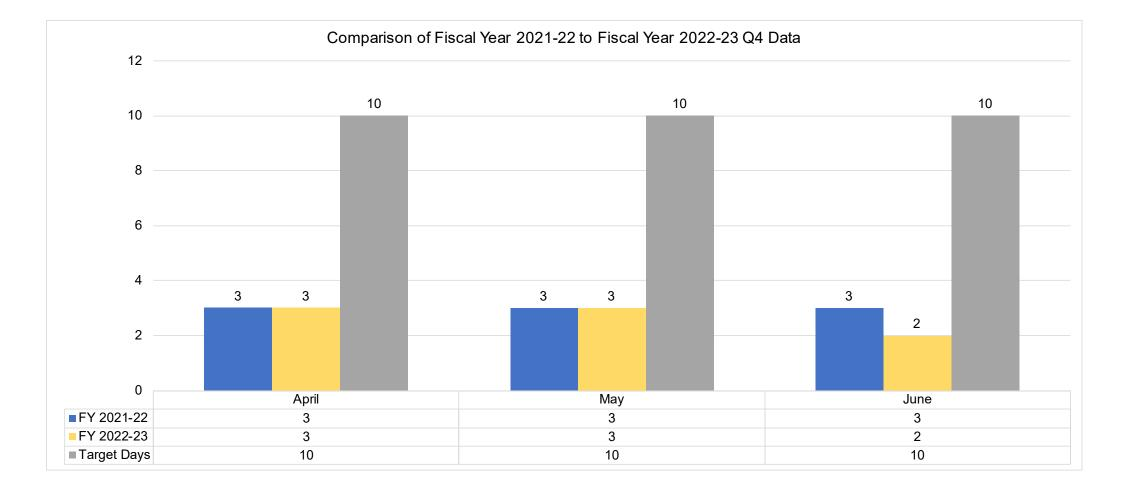
Performance Measure 1 - Complaint Volume

Total number of complaints received during the reporting period including BAR investigations



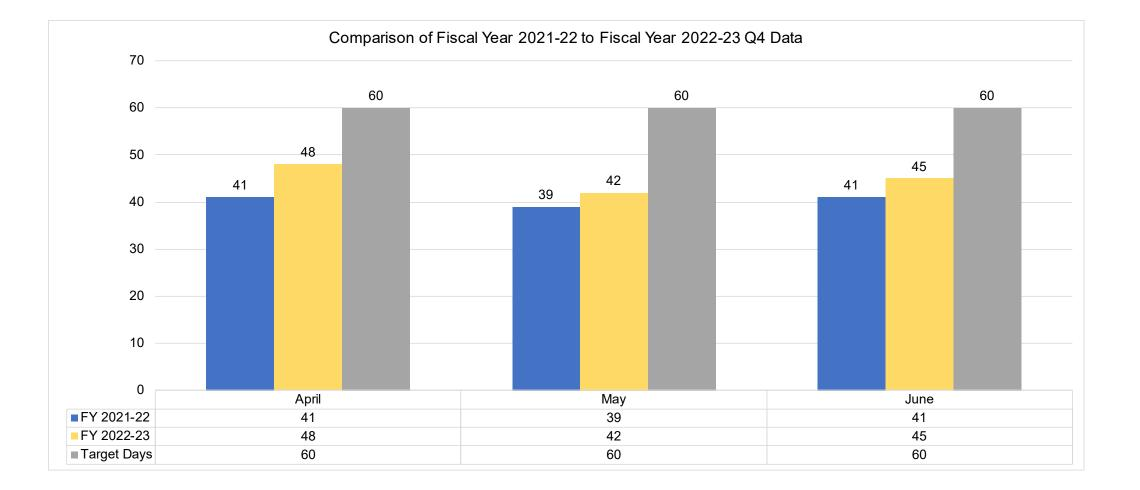
Performance Measure 2 - Complaint Assignment

Average number of days from receipt of a complaint to assignment to an investigator*



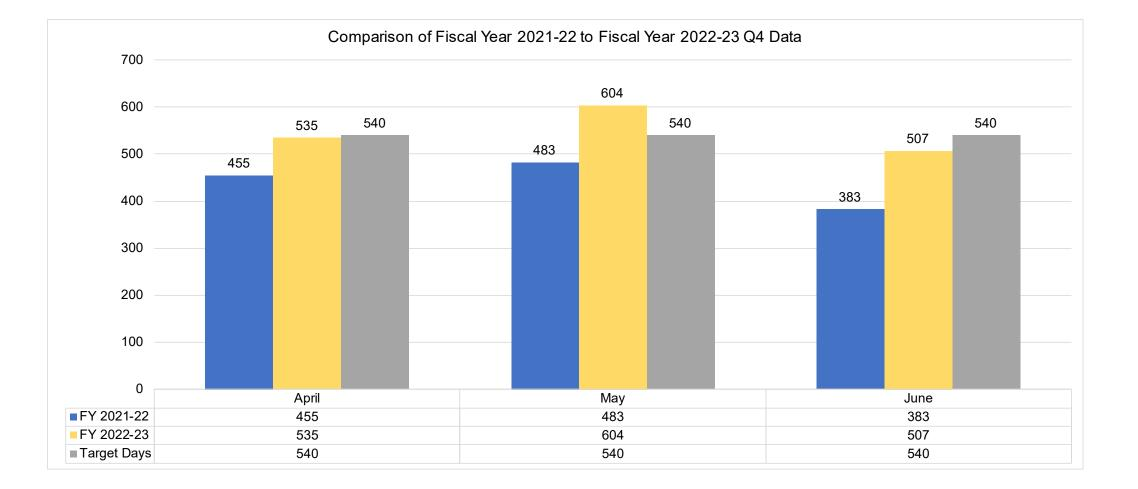
Performance Measure 3 - Complaint Cycle Time

Average number of days to investigate and close a case not resulting in formal discipline*



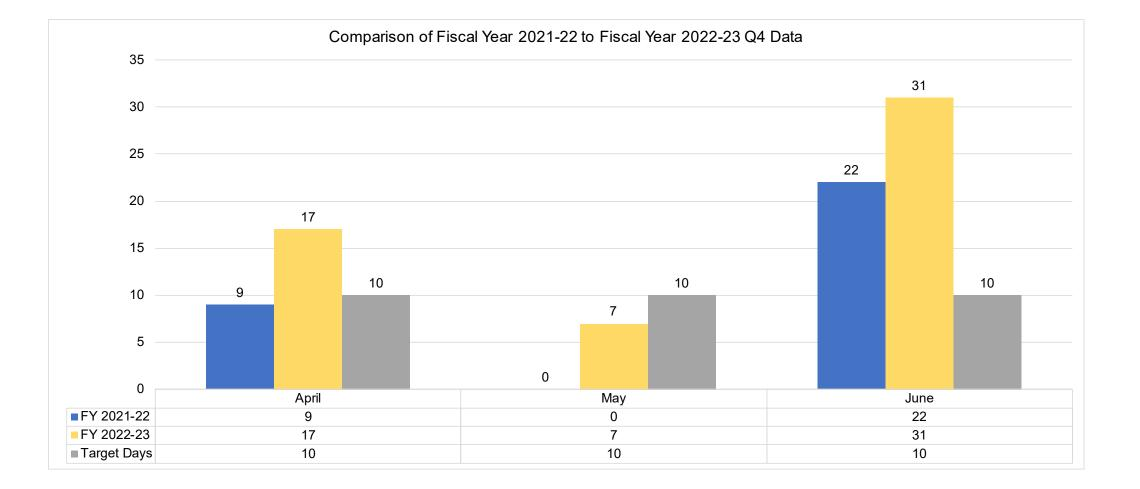
Performance Measure 4 - Formal Discipline Time

Average number of days from the opening of a formal investigation to the decision effective date*



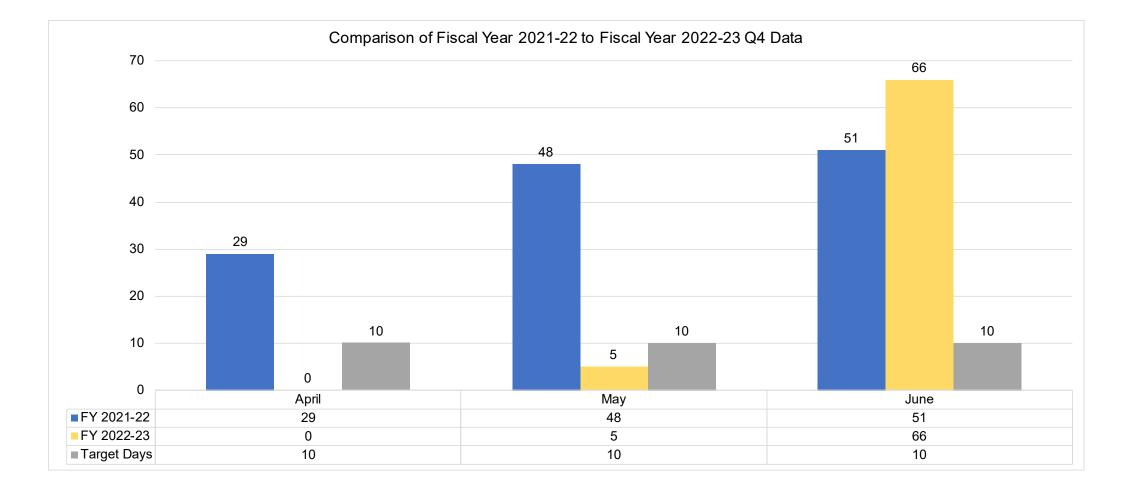
Performance Measure 7 - Probation First Contact

Average number of days from probation monitor assignment to first contact with probationer*



Performance Measure 8 - Probation Violation Response

Average number of days from a confirmed probation violation to taking the appropriate action*



Complaint Category And Allegations

- As part of every complaint investigation, the complaint category and up to three (3) consumer allegations are captured and recorded in order to monitor any trends or patterns of behavior by registrants and/or licensees with BAR.
- The complaint category is based on the specific area of repair in which the consumer was originally seeking services and these specific areas are then grouped into one (1) of ten (10) general categories.
- The complaint allegations are categorized by the consumer's experienced issues during the repair transaction and the specific area in which the issues relate to the laws and/or regulations within BAR's jurisdiction.
- The top five (5) allegations for each complaint category are displayed on some subsequent slides.
 - Please note that given the unique nature of each complaint there can and almost always will be more than five (5) types of allegations per complaint category and for that same reason can change from year to year, hence separate charts for fiscal year to fiscal year comparisons.

Complaint Category Totals

Auto Body	Number of Complaints	
Auto Body	2661	
Auto Glass	140	
Total	2801	

Engine Repair and Engine Performance	Number of Complaints	
Computer Controls	205	
Cooling System	366	
Engine Diagnosis	872	
Electrical 818		
Engine Overhaul / Replacement 594		
Engine Repair	2111	
Flushing	24	
Fuel System	160	
Machine Shop	10	
Tune-Up	39	
Total	5199	

General Repair and Maintenance	Number of Complaints	
Air Conditioning / Heat	252	
Brakes	421	
Drive Train	232	
Exhaust	173	
General Repair	65	
Lube / Oil Change	678	
uspension / Steering 493		
Tires / Wheels	409	
Total	2723	

Smog	Number of Complaints
Clean Gassing	0
Clean Piping	1
Clean Tanking	0
Clean Plugging	2
Delinquent Citation	0
Exhaust System (Smog)	125
Emission Test Procedure	21
Emissions Warranty	20
Functional Test Procedure	0
Gorss Polluter	0
NOX Failures	1
Referee	1
Repair Only (Smog)	6
Sublet (Smog)	7
Smog Cost Limit	20
Station	16
Smog Repair	199
Illegal Smog / Car Sale	122
Smog Test Procedures	345
Test Only	19
Technician	6
Visual Smog Check Procedure	16
Zero Emission Vehicle	5
Total	932

Towing and Storage	Number of Complaints
Lien Sales / Storage Charges	35
Storage Fees	69
Towing	113
Total	217

Transmission	Number of Complaints	
Automatic Transmission	986	
Manual Transmission / Clutch	118	
Total	1104	

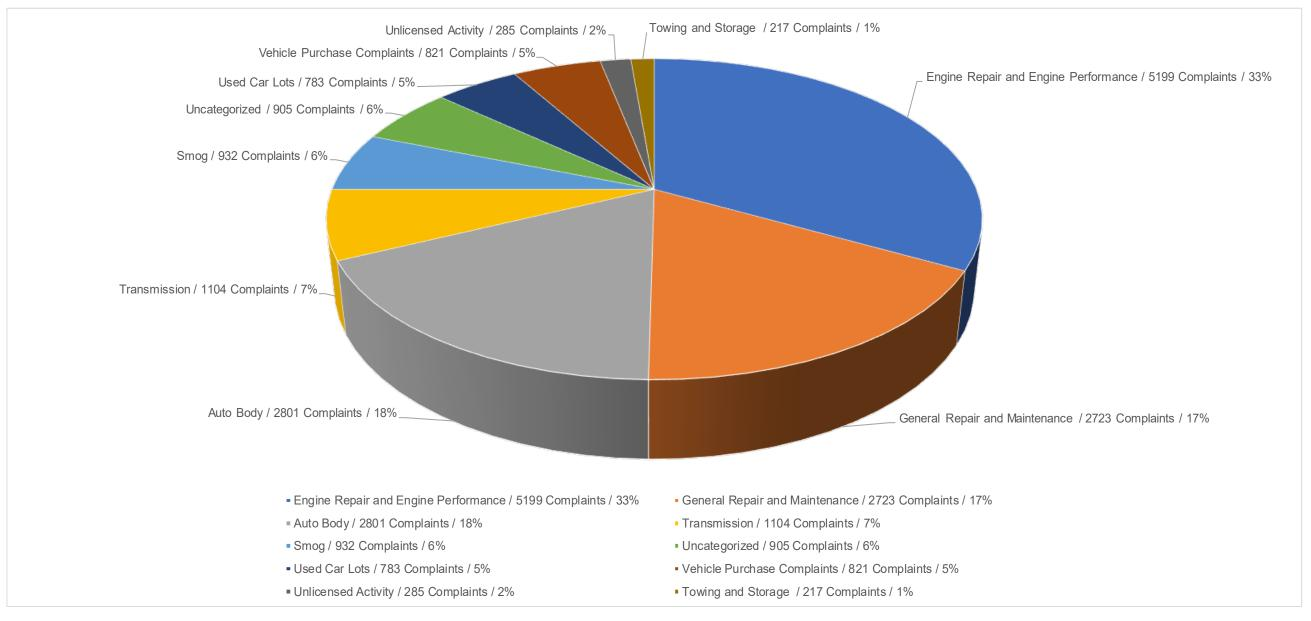
Uncategorized	Number of Complaints	
Brake Certification	160	
Boat Repair	7	
Ignition Inerlock Device	14	
Lamp Certification	6	
Motorcycle Repair	97	
Other	400	
Part Sale	172	
Upholstery	49	
Total	905	

Unlicensed Activity	Number of Complaints	
Unlicensed Activity	285	
Total	285	

Used Car Lots	Number of Complaints
Used Car Lots	783
Total	783

Vehicle Purchase Complaints	Number of Complaints
New Car / Lemon Law	119
Vehicle Warranty	410
Repair Warranty	292
Total	821

Complaint Category Summary



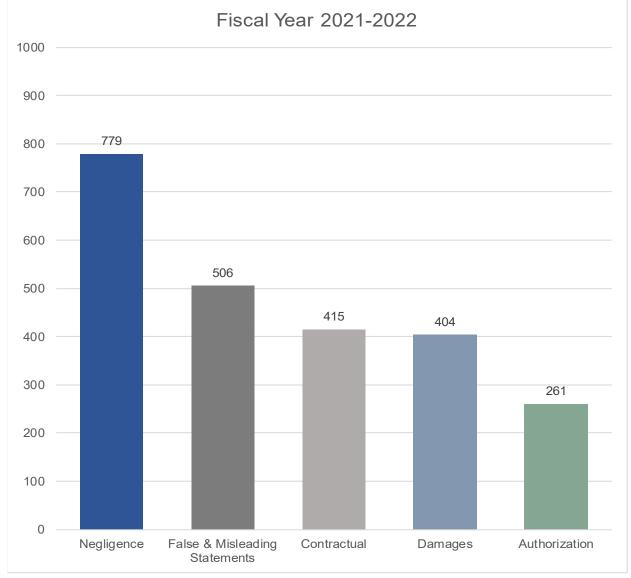
Complaint Allegations

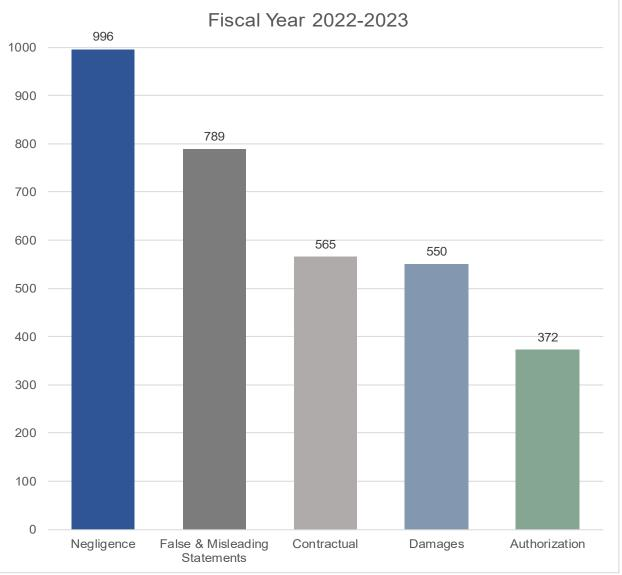
- False Advertising
- Authorization
- Bait and Switch
- Incompetence/Negligence
- Contractual
- Clean Piping
- Clean Plugging
- Damages
- Delinquent Citation
- Engine Failure
- Smog Equipment Maintenance/Calibration
- Estimates
- Failure to Honor a Warranty

- False & Misleading Statements
- Fraud
- Gross Negligence
- General Repair
- Health & Safety
- Improper Smog Inspection
- Invoice
- Illegal Lien Sale
- Other Allegations
- New Car/Lemon Law
- Non-Qualified Test/Repair
- Oversell
- Actual or Potential Harm
- Product Quality

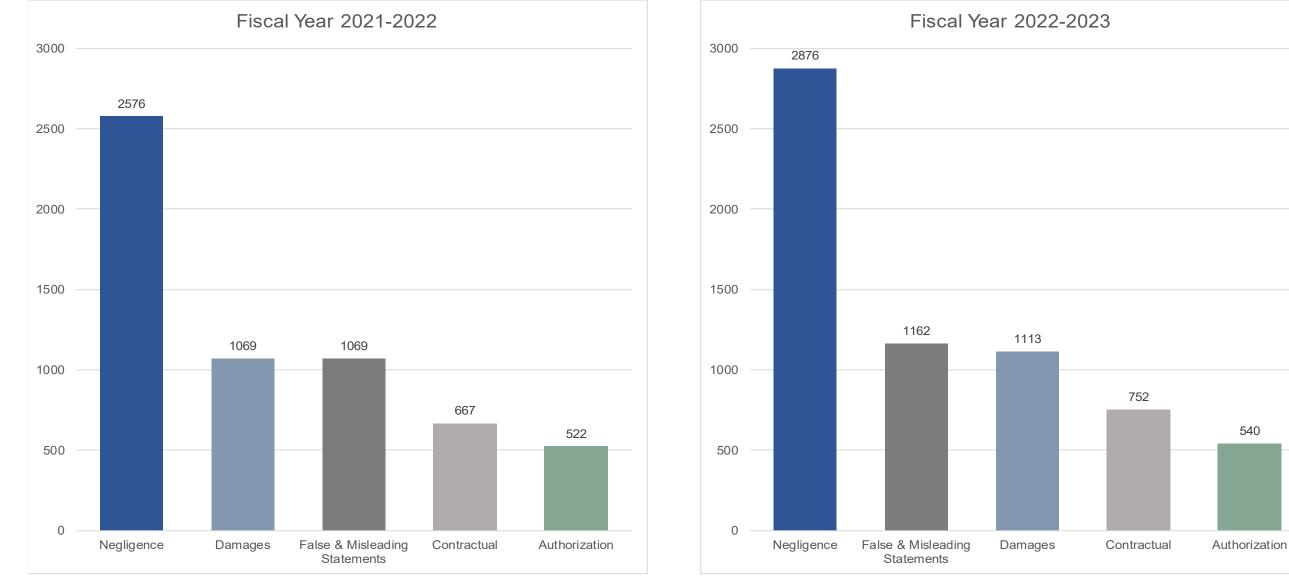
- Repair Waiver
- Sexual Abuse
- Illegal Sublet
- Illegal Storage Fees
- Test/Repair Station Req
- Theft/Personal Property
- Unlicensed
- Unprofessional Conduct
- Unlicensed Station/Technician
- Warranty New/Used Vehicles
- Warranty Repairs

Top Five Complaint Allegations Auto Body

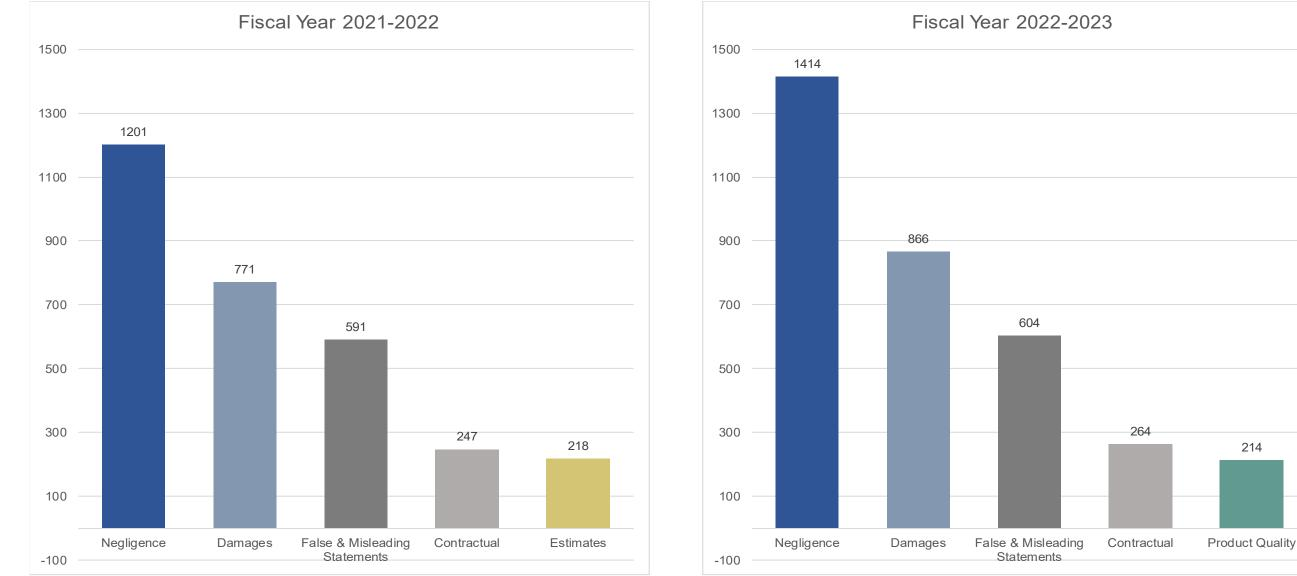




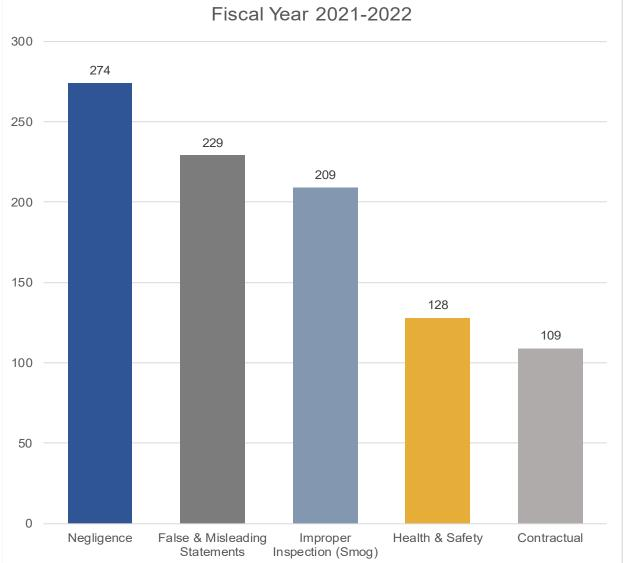
Top Five Complaint Allegations Engine Repair & Engine Performance

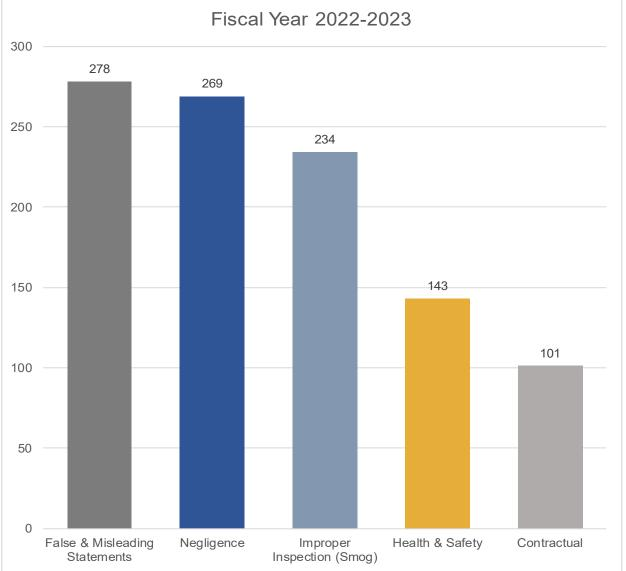


Top Five Complaint Allegations General Repair & Maintenance

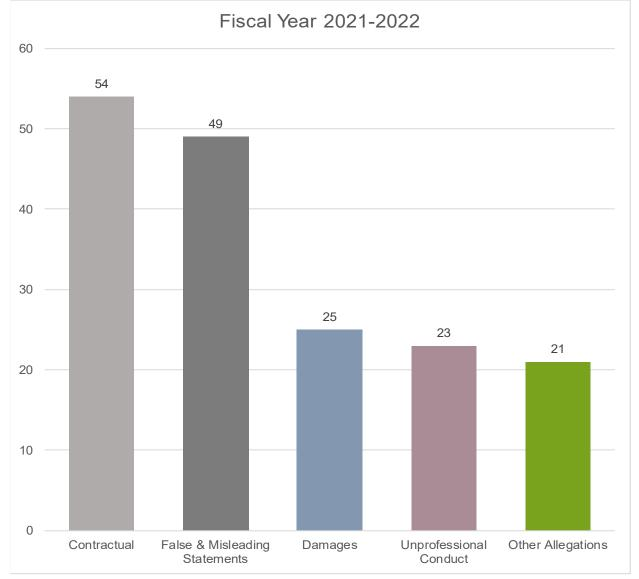


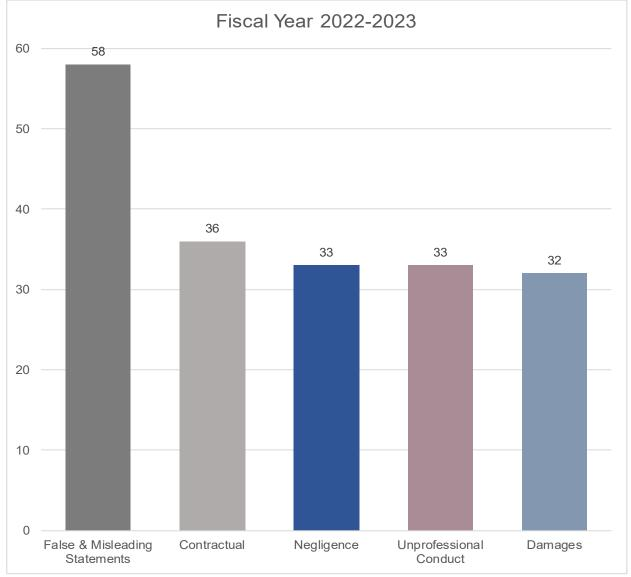
Top Five Complaint Allegations Smog



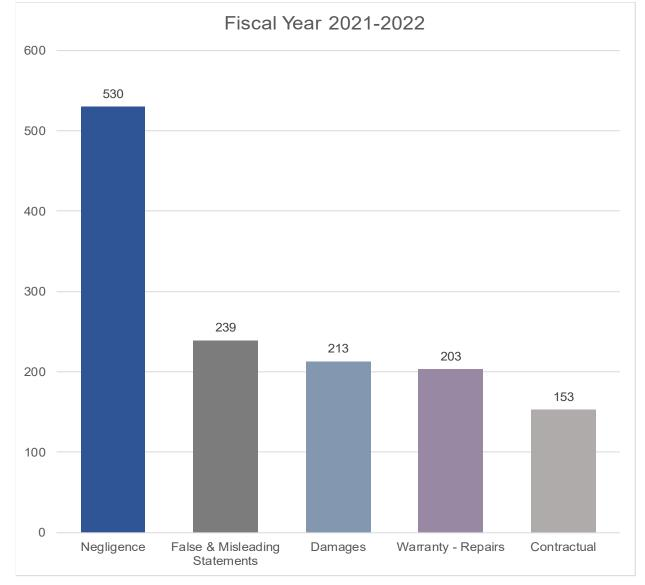


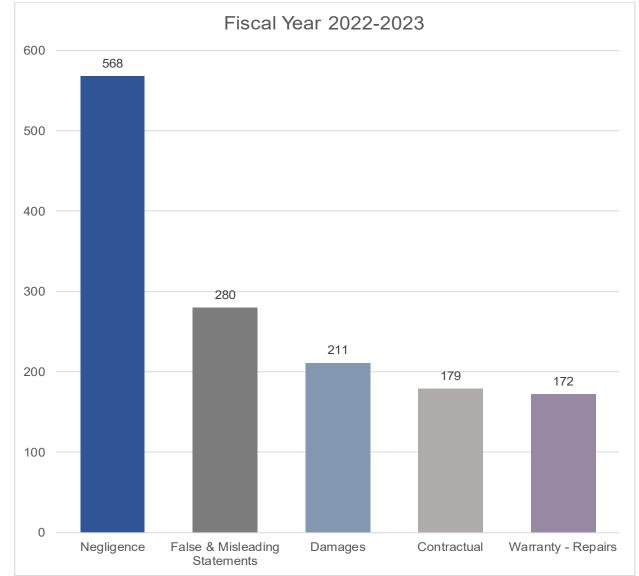
Top Five Complaint Allegations Towing and Storage



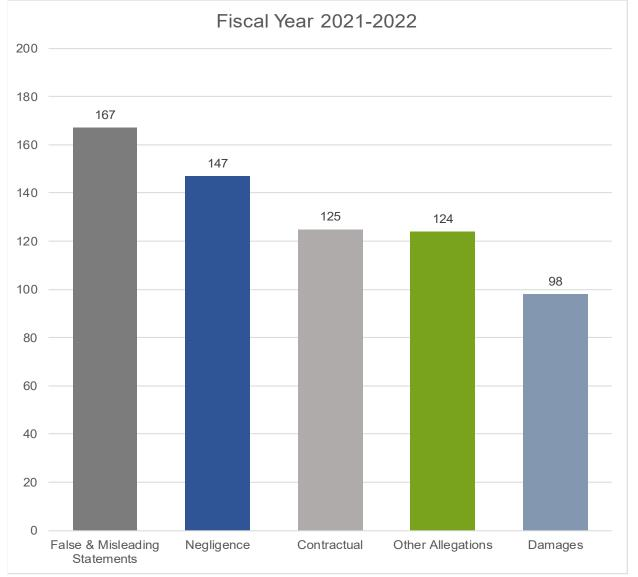


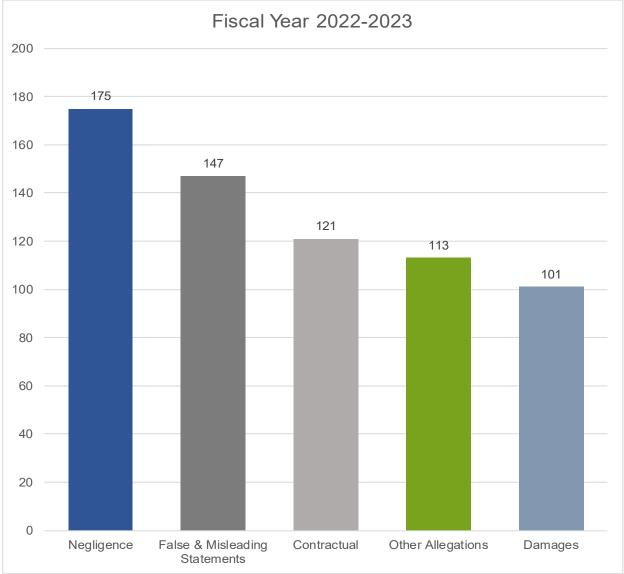
Top Five Complaint Allegations Transmission



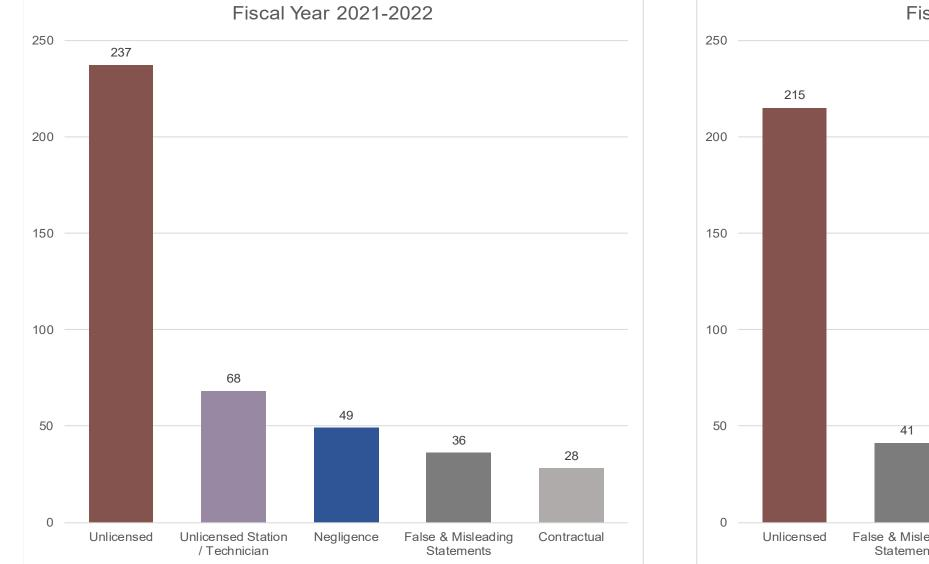


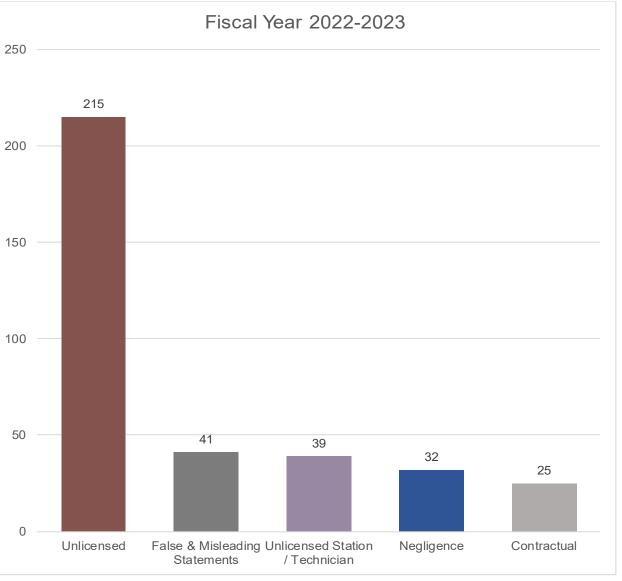
Top Five Complaint Allegations Uncategorized



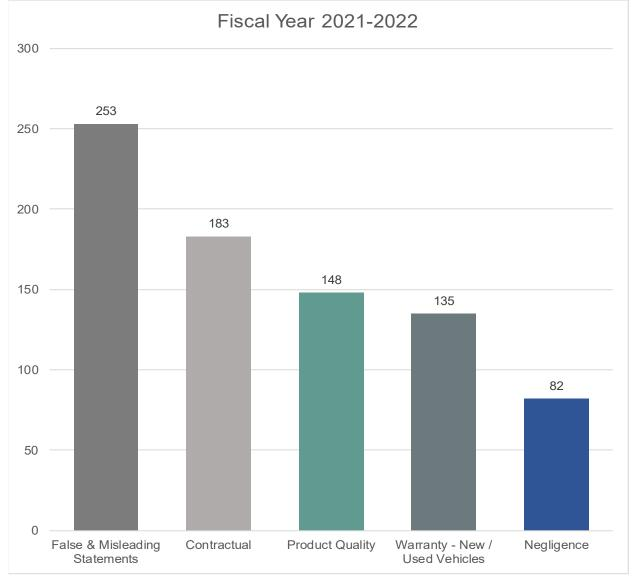


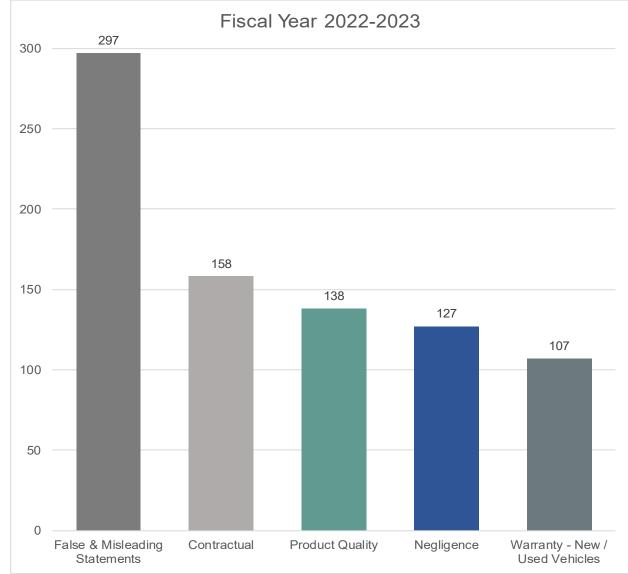
Top Five Complaint Allegations Unlicensed Activity



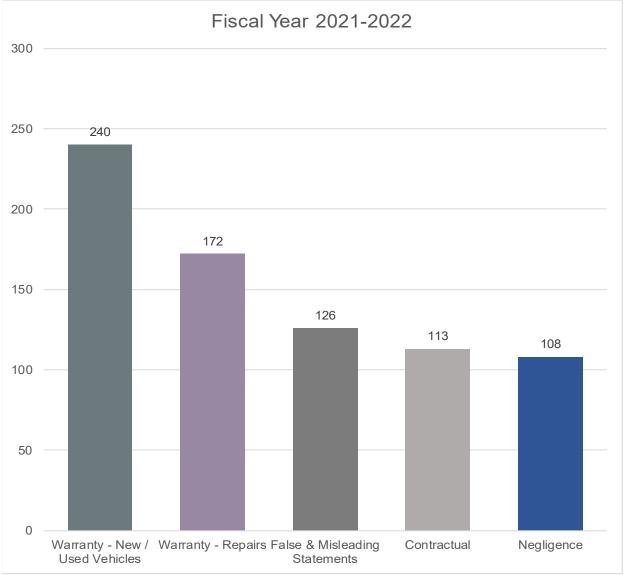


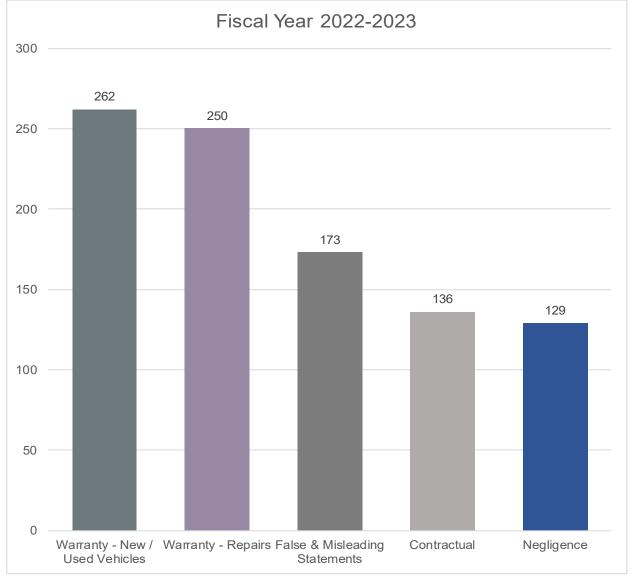
Top Five Complaint Allegations Used Car Transactions





Top Five Complaint Allegations Vehicle Warranty





Auto Body Inspection Program Statistics

Inspections and Complaints	Fiscal Year 2021-2022	Fiscal Year 2022-2023
Total Inspections Requested	245	342
Total Inspections Conducted	91	119
Total Complaints Filed After Inspection	33	42

The Bureau of Automotive Repair's (BAR) Auto Body Inspection Program offers no-cost inspections of collision-related repairs to help ensure the safety of California Motorists and their vehicles. As part of the inspection a BAR representative will examine the vehicle, address any questions or concerns that the consumer may have, and if the repair invoice is available will verify that all repairs listed on the invoice were performed correctly. If any issues are identified during the inspection, the representative will advise the consumer as well as ask if they would like to file a complaint to be investigated further by BAR.

Contact Information

Patrick Lutfi patrick.lutfi@dca.ca.gov (916) 403-8060

www.bar.ca.gov

